COMMSCOPE

H510

Wall-Mounted 802.11ac Wave 2 Wi-Fi Access Point and Switch



Benefits

GREAT ALL-IN-ONE

Deliver great in-room Wi-Fi and enable converged IP services with 802.11ac Wave 2 speed and a built-in 4-port Gigabit Ethernet switch.

STUNNING WI-FI PERFORMANCE

Extends coverage with patented BeamFlex+[™] adaptive antenna technology while mitigating interference by utilizing multi-directional antenna patterns.

MULTIPLE MANAGEMENT OPTIONS

Manage the H510 from the cloud, with on-premises physical/virtual appliances, or without a controller.

AUTOMATE OPTIMAL THROUGHPUT

ChannelFly[™] dynamic channel technology uses machine learning to automatically find the least congested channels. You always get the highest throughput the band can support.

SERVE MORE DEVICES

Connect more devices simultaneously with two MU-MIMO spatial streams and concurrent dual-band 2.4/5GHz radios while enhancing non-Wave 2 device performance.

SUPPORT MORE SERVICES

Multiple SSIDs and switch ports help support services such as VoIP, IPTV, and high-speed Internet access and in-room device connectivity.

KEEP EXISTING SWITCHES AND CABLES

Designed to operate on existing PoE switches and CAT 5e cabling to minimize costly upgrades.

MORE THAN WI-FI

Support services beyond Wi-Fi with <u>Ruckus IoT Suite</u>, <u>Cloudpath</u> security and onboarding software, <u>SPoT</u> Wi-Fi locationing engine, and <u>SCI</u> network analytics.

How many devices can you connect in a single room? It sounds like the start of a riddle. But if you operate a hotel, apartment building, or other multi-dwelling unit (MDU) structure, your answer can have a big impact on your bottom line.

The Ruckus H510 wall-mounted access point and switch makes it easy to support the most demanding in-room connectivity requirements. It starts with Ruckus' patented Wi-Fi optimization intelligence to deliver the industry's highest-performing wireless connectivity. Combine that with four-ports of Gigabit Ethernet to connect multiple in-room wired devices, without extra cabling. Put it all in a sleek, low-profile design that can be discretely installed over a standard electrical outlet.

The H510 is a perfect choice for delivering converged services in hospitality and residential locations such as hotel guest rooms, student residence halls, apartments, and other MDU structures. It can connect wired network devices such as IPTV set-top boxes, IP phones, or networked minibars, while simultaneously providing dual-band 802.11ac Wi-Fi coverage. A PoE port and pass-through features can connect and power devices directly from the wall switch. And, an included cable channel can connect even legacy devices, like digital phones that require native access to PBX systems. All of these in-room services can coexist within the same junction box, dramatically reducing cabling, installation time, and construction costs.

The H510 wall-mounted 802.11ac Wave 2 Wi-Fi AP incorporates patented technologies found only in the Ruckus Wi-Fi portfolio.

- Extended coverage with patented BeamFlex+ utilizing multi-directional antenna patterns.
- Improve throughput with ChannelFly, which dynamically finds less congested Wi-Fi channels to use.

With MultiUser-MIMO connectivity, the H510 can simultaneously transmit to multiple Wave 2 clients, improving network RF efficiency and overall performance, even for non-Wave 2 clients. The H510 also features a USB port to support future add-on radio modules, easy-to-deploy mesh networking capabilities, and support for up to 100 clients per room.

Whether you're deploying ten or ten thousand APs, the H510 is also easy to manage through Ruckus' appliance, virtual, and cloud management options.



CONVERGED WIRED AND WIRELESS SERVICES



H510

Wall-Mounted 802.11ac Wave 2 Wi-Fi Access Point and Switch

Access Point Antenna Pattern

Ruckus' BeamFlex+ adaptive antennas allow the H510 AP to dynamically choose among a host of antenna patterns in real-time to establish the best possible connection with every device. This leads to:

- Better Wi-Fi coverage
- Reduced RF interference

Traditional omni-directional antennas, found in generic access points, oversaturate the environment by needlessly radiating RF signals in all directions. In contrast, the Ruckus BeamFlex+ adaptive antenna directs the radio signals per-device on a packet by-packet basis to optimize Wi-Fi coverage and capacity in real-time to support high device density environments. BeamFlex+ operates without the need for device feedback and hence can benefit even devices using legacy standards.

Figure 1. Example of BeamFlex+ pattern

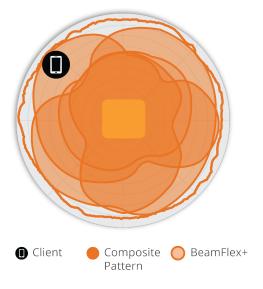


Figure 2. H510 2.4GHz Azimuth Antenna Patterns



Figure 3. H510 5GHz Azimuth Antenna Patterns



Figure 4. H510 2.4GHz Elevation Antenna Patterns

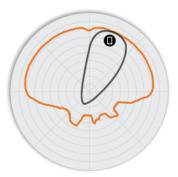
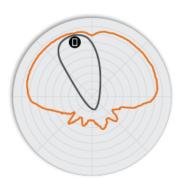


Figure 5. H510 5GHz Elevation Antenna Patterns



Note: The outer trace represents the composite RF footprint of all possible BeamFlex+ antenna patterns, while the inner trace represents one BeamFlex+ antenna pattern within the composite outer trace.

H510

Wall-Mounted 802.11ac Wave 2 Wi-Fi Access Point and Switch

WI-FI		
Wi-Fi Standards	IEEE 802.11a/b/g/n/ac Wave 2	
Supported Rates	 802.11ac: 6.5 to 867 (MCS0 to MCS9, NSS = 1 to 2 for VHT20/40/80) 802.11n: 6.5Mbps to 300Mbps (MCS0 to MCS15) 802.11a/g: 54, 48, 36, 24, 18, 12, 9, 6 Mbps 802.11b: 11, 5.5, 2 and 1 Mbps 	
MIMO	2x2 SU-MIMO 2x2 MU-MIMO	
Spatial Streams	2 Streams SU/MU-MIMO	
Radio Chains and Streams	• 2x2:2	
Channelization	• 20, 40, 80MHz	
Security	WPA-PSK, WPA-TKIP, WPA2 AES, 802.11i, Dynamic PSK WIPS/WIDS	
Other Wi-Fi Features	WMM, Power Save, Tx Beamforming, LDPC, STBC, 802.11r/k/v Creative Portal Hotspot Hotspot 2.0 WISPr	

RF	
Antenna Type	BeamFlex+ adaptive antennas with polarization diversity Adaptive antenna that provides multiple unique antenna patterns
Antenna Gain (max)	Up to 1dBi
Peak Transmit Power (aggregate across MIMO chains)	2.4GHz: 19dBm 5GHz: 22dBm
Minimum Receive Sensitivity ¹	• -99dBm
Frequency Bands	 ISM (2.4-2.484GHz) U-NII-1 (5.15-5.25GHz) U-NII-2A (5.25-5.35GHz) U-NII-2C (5.47-5.725GHz) U-NII-3 (5.725-5.85GHz)

2.4GHZ RECEIVE SENSITIVITY			
НТ	20	НТ	40
MCS0 MCS7		MCS0	MCS7
-98	-79	-95	-77

5GHZ RECEIVE SENSITIVITY					
VH	VHT20 VHT40 VHT80				
MCS0	MCS7	MCS0	MCS7	MCS0	MCS7
-92	-74	-89	-66	-75	-62

2.4GHZ TX POWER TARGET		
Rate	Pout (dBm)	
MCS0 HT20	19	
MCS7 HT20	18	

¹ Rx sensitivity varies by band, channel width and MCS rate.

5GHZ TX POWER TARGET		
Rate	Pout (dBm)	
VHT20	22	
MCS0 VHT40	22	
MCS7 VHT40, VHT80	19	
MCS9 VHT40, VHT80	16	

PERFORMANCE AND CAPACITY	
Peak PHY Rates	2.4GHz: 300Mbps5GHz: 867Mbps
Client Capacity	Up to 100 clients per AP
SSID	Up to16 per AP

RUCKUS RADIO MANAGEMENT		
Antenna Optimization	BeamFlex+ Polarization Diversity with Maximal Ratio Combining (PD-MRC)	
Wi-Fi Channel Management	ChannelFly Background Scan Based	
Client Density Management	Airtime Fairness Airtime-based WLAN Prioritization	
Queuing and Scheduling	SmartCast	
Mobility	SmartRoam	
Diagnostic Tools	Spectrum Analysis SpeedFlex	

NETWORKING	
Controller Platform Support	 SmartZone ZoneDirector Unleashed² Cloud Wi-Fi Standalone
Mesh	SmartMesh [™] wireless meshing technology. Self-healing Mesh
IP	• IPv4, IPv6
VLAN	802.1Q (1 per BSSID or dynamic per use based on RADIUS) VLAN Pooling Port-based
802.1x	Authenticator and Supplicant
Tunnel	L2TP, GRE, Soft-GRE
Policy Management Tools	 Application Recognition and Control Access Control Lists Device Fingerprinting Rate Limiting
IoT Capable	• Yes

² Refer to Unleashed datasheets for SKU ordering information.

H510

Wall-Mounted 802.11ac Wave 2 Wi-Fi Access Point and Switch

PHYSICAL INTERFACES	
Ethernet	1 x 1GbE port, RJ-45 4 x 1GbE ports, one PoE-out
USB	1 USB 2.0 port, Type A

PHYSICAL CHARACTERISTICS		
Physical Size	90 mm (W) x 171 mm (L), 29 mm (H) 3.54in (W) x 6.73in (L) x 1.14in (H)	
Weight	210g (0.46lbs) without bracket282g (0.62lbs) with bracket	
Mounting	Electrical wallbox; Standard US and EU single gang wall jack Optional bracket for offset & wall mount	
Operating Temperature	• 0°C (32°F) - 40°C (104°F)	
Operating Humidity	Up to 95%, non-condensing	

POWER ³	
Power Supply	Maximum Power Consumption
802.3af/802.3at	• 12.9W

CERTIFICATIONS AND COMPLIANCE			
Wi-Fi Alliance ⁴	Wi-Fi CERTIFIED™ a, b, g, n, ac Passpoint®, Vantage		
Standards Compliance ⁵	 EN 60950-1 Safety EN 60601-1-2 Medical EN 61000-4-2/3/5 Immunity EN 50121-1 Railway EMC EN 50121-4 Railway Immunity IEC 61373 Railway Shock & Vibration EN 62311 Human Safety/RF Exposure WEEE & ROHS ISTA 2A Transportation 		

SOFTWARE AND SERVICES			
Location Based Services	SPoT		
Network Analytics	SmartCell Insight (SCI)		
Security and Policy	Cloudpath		

ORDERING INFORMATION	
901-H510-XX00	Dual band Wave 2 802.11ac Wi-Fi Wall Switch

See Ruckus price list for country-specific ordering information. Warranty: Sold with a limited lifetime warranty. For details see: http://support.ruckuswireless.com/warranty.

OPTIONAL ACCESSORIES		
902-0162-XXYY	PoE injector (24W) (Sold in quantities of 1, 10 or 100)	
902-0170-XXYY	Power Supply (48V, 0.63A, 30.24W) (Sold in quantities 1 or 10)	
902-0126-0000	Optional Surface-mount bracket	

PLEASE NOTE: When ordering Indoor APs, you must specify the destination region by indicating -US, -WW, or -Z2 instead of XX. When ordering PoE injectors or power supplies, you must specify the destination region by indicating -US, -EU, -AU, -BR, -CN, -IN, -JP, -KR, -SA, -UK, or -UN instead of -XX

For access points, -Z2 applies to the following countries: Algeria, Egypt, Israel, Morocco, Tunisia, and Vietnam.

³ Max power varies by country setting, band, and MCS rate.

⁴ For complete list of WFA certifications, please see Wi-Fi Alliance website.

 $^{^{\}rm 5}$ For current certification status, please see price list.



\A/all \Aounted	180211ac Waye	2 M/i Fi Δccoss	Point and Switch
MAII-MUUUIIIPU	1007 HAL WAVE	' / \/\/ - A P\\	POHILAHU WINCE

CommScope pushes the boundaries of communications technology with game-changing ideas and ground-breaking discoveries that spark profound human achievement. We collaborate with our customers and partners to design, create and build the world's most advanced networks. It is our passion and commitment to identify the next opportunity and realize a better tomorrow. Discover more at commscope.com

COMMSCOPE®

commscope.com

© 2020 CommScope, Inc. All rights reserved.

Unless otherwise noted, all trademarks identified by ® or [™] are registered trademarks, respectively, of CommScope, Inc. This document is for planning purposes only and is not intended to modify or supplement any specifications or warranties relating to CommScope products or services. CommScope is committed to the highest standards of business integrity and environmental sustainability with a number of CommScope's facilities across the globe certified in accordance with international standards, including ISO 9001, TL 9000, and ISO 14001.

Further information regarding CommScope's commitment can be found at www.commscope.com/About-Us/Corporate-Responsibility-and-Sustainability